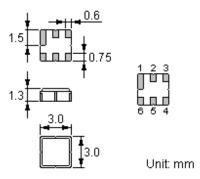


The **NDF4187** is a low-loss, compact, and economical surface-acoustic-wave (**SAW**) RF filter in a surface-mount ceramic **DCC6C** case with center frequency **446.000** MHz.

1. Package Dimensions (DCC6C)



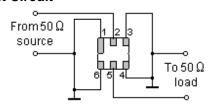
Pin	Configuration			
2	Input			
5	Output			
1, 3, 4, 6	Case Ground			

2. Marking

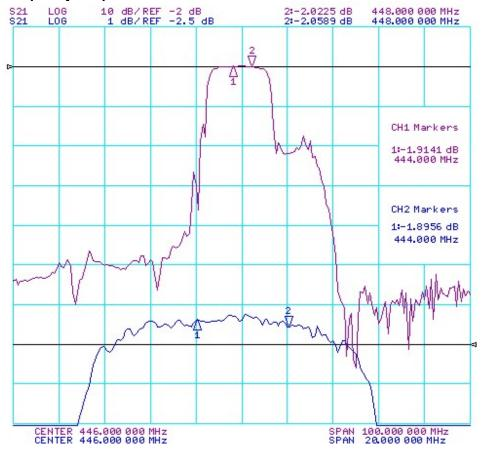


Laser Marking

3. Test Circuit



4. Typical Frequency Response





5. Performance

5-1. Maximum Ratings

Rating	Value	Unit	
Input Power Level	Р	P 0	
DC Voltage	V_{DC}	10	V
Operable Temperature Range	T _A	-40 to +85	$^{\circ}$
Storage Temperature Range	$T_{ m stg}$	-40 to +85	$^{\circ}$

5-2. Electronic Characteristics

Characteristic		Minimum	Typical	Maximum	Unit
Center Frequency	f _C	-	446.000		MHz
User Signal Band	BW		±2.0		MHz
Insertion Loss f _C ± 2.0 MHz	IL		2.5	4.0	dB
Absolute Attenuation $ \begin{array}{c} \text{DC } f_C - \text{ 20.0 MHz} \\ f_C + 25.0 \text{ MHz } f_C + 200.0 \text{ MHz} \end{array} $	α	38 42	48 52		dB dB
Ripple f _C ± 2.0 MHz	Δα			1.5	dB
Input / Output Impedance (Nominal)		50Ω // 0pF			

(i) CAUTION: Electrostatic Sensitive Device. Observe precautions for handling!

© NEDI 2007. All Rights Reserved.

- 1. The frequency f_C is defined as the midpoint between the 3dB frequencies.
- 2. Unless noted otherwise, all measurements are made with the filter installed in the specified test fixture that is connected to a 50Ω test system with VSWR≤1.2:1. The test fixture L and C are adjusted for minimum insertion loss at the filter center frequency, f_C. Note that insertion loss, bandwidth, and passband shape are dependent on the impedance matching component values and quality.
- 3. Unless noted otherwise, specifications apply over the entire specified operating temperature range.
- 4. The specifications of this device are based on the test circuit shown above and subject to change or obsolescence without notice.
- 5. All equipment designs utilizing this product must be approved by the appropriate government agency prior to manufacture or sale.
- 6. Our liability is only assumed for the Surface Acoustic Wave (SAW) component(s) per se, not for applications, processes and circuits implemented within components or assemblies.
- For questions on technology, prices and delivery, please contact our sales offices or e-mail winnsky@winnsky.com