


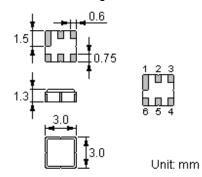
Features

- Low-loss RF filter
- High Rejection
- Single Ended Operation at 50Ω without matching
- Ceramic Package for Surface Mounted Technology (SMT)
- Lead-free Production and RoHS Compliance



Package Dimensions

Ceramic Package: DCC6C



Pin Configuration

2	Input
5	Output
1, 3, 4, 6	Case Ground
1, 3, 4, 6	To Be Grounded

Marking



Top View, Laser Marking

"ND": Manufacturer's mark "F": SAW filter

"9240": Part number "•": Terminal 1

"*": Lot number (The code shown below varies in a 4-year cycle)

Code	1	2	3	4	5	6	7	8	9	10	11	12
2009	Α	В	С	D	Е	F	G	Н	J	K	L	М
2010	N	Р	Q	R	S	Т	U	V	W	Х	Υ	Z
2011	а	b	С	d	е	f	g	h	i	j	k	m
2012	n	р	q	r	S	t	u	٧	W	Х	у	z

Maximum Ratings

Rating	Value	Unit	
Operating Temperature Range	T_{A}	-40 ~ +85	°C
Storage Temperature Range	$T_{ m stg}$	-40 ~ +85	°C
DC Voltage (between any Terminals)	$V_{ m DC}$	12	V
RF Power (in <i>BW</i>)	Р	10.	dBm

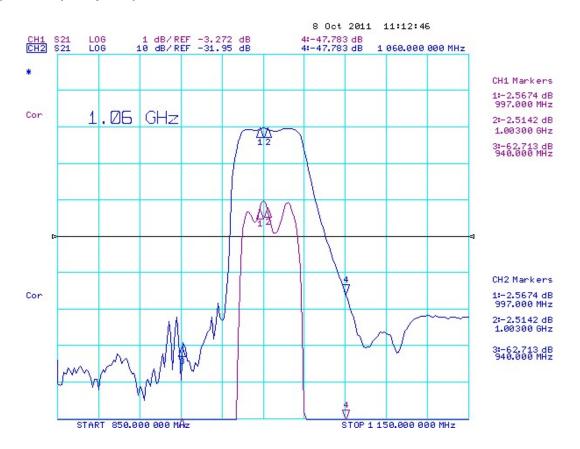


Electrical Characteristics

Item		Minimum	Typical	Maximum	Unit
Center Frequency	f _C	-	1000	-	MHz
Maximum Insertion Loss in 997 MHz–1003MHz	IL	-		3.0	dB
Amplitude Variation in 997 MHz–1003MHz				1.0	dB
Absolute Attenuation	α				
0.30 800.00MHz		45	50	-	dB
940.00 MHz		45	50	-	dB
1060.00 MHz		45	47	-	dB
1500.00 3000.00 MHz		30	35		dB
Input VSWR in 997 MHz-1003MHz		-		2.0:1	
Output VSWR in 997 MHz-1003MHz		-		2.0:1	
Group delay ripple 997 MHz–1003MHz			10	30	ns
Source / Load Impedance (single ended)			50		Ω

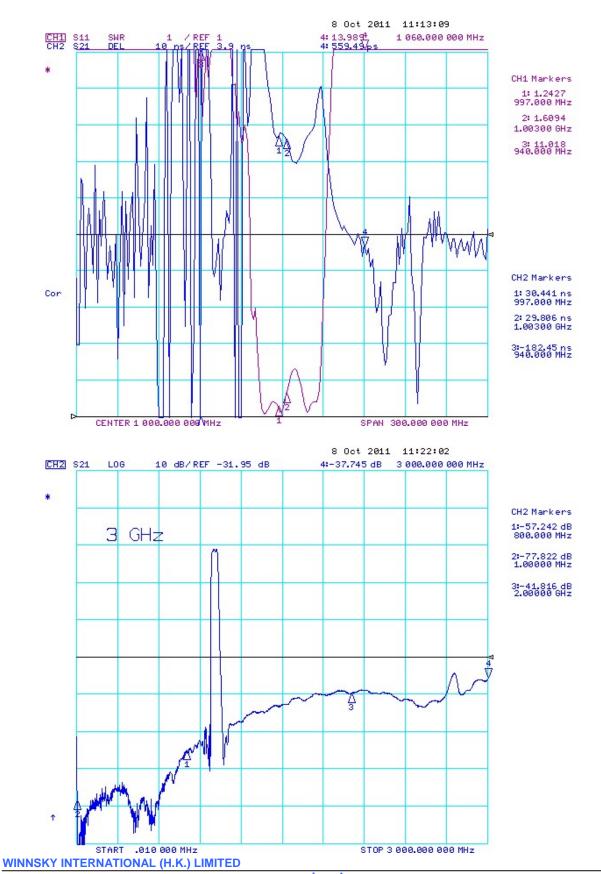
[®] RoHS Compliant

Typical Frequency Response



① Electrostatic Sensitive Device







Stability Characteristics

	Test item	Condition of test				
1	Mechanical shock	(a) Drops: 3 times on concrete floor (b) Height: 1.0 m				
2	Vibration resistance	(a) Frequency of vibration: 10~55Hz (c) Directions: X,Y and Z	(b) Amplitude: 1.5 mm (d) Duration: 2 hours			
3	Moisture resistance	(a) Condition: 40°C, 90~95% R.H. (c) Wait 4 hours before measurement	(b) Duration: 96 hours			
4	Climatic sequence	()	for 24 hours, 90~95% R.H. for 24 hours, 90~95% R.H.			
5	High temperature exposure	(a) Temperature: 70°C (c) Wait 4 hours before measurement	(b) Duration: 250 hours			
6	Thermal impact	(a) +70°C for 30 minutes ⇒ -25°C for 30 mi (b) Wait 4 hours before measurement	nutes repeated 3 times			

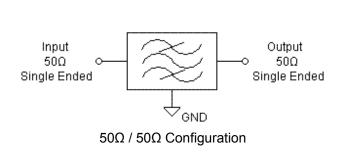
Requirements: The SAW filer shall remain within the electrical specifications after tests.

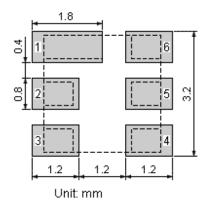
Remarks

- SAW devices should not be used in any type of fluid such as water, oil, organic solvent, etc.
- Be certain not to apply voltage exceeding the rated voltage of components.
- Do not operate outside the recommended operating temperature range of components.
- Sudden change of temperature shall be avoided, deterioration of the characteristics can occur.
- Be careful of soldering temperature and duration of components when soldering.
- Do not place soldering iron on the body of components.
- Be careful not to subject the terminals or leads of components to excessive force.
- SAW devices are electrostatic sensitive. Please avoid static voltage during operation and storage.
- Ultrasonic cleaning shall be avoided. Ultrasonic vibration may cause destruction of components.

Test Circuit

Recommended Land Pattern

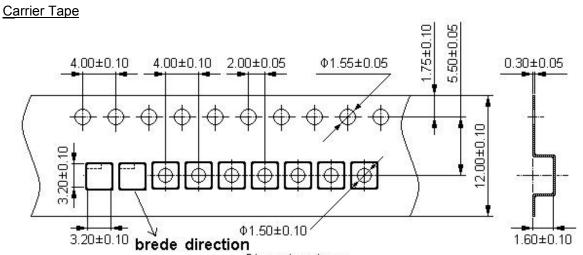




1.60±0.10

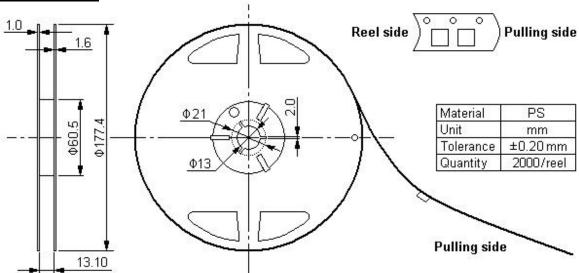


Packing Information



Dimensions in mm

Reel Dimensions

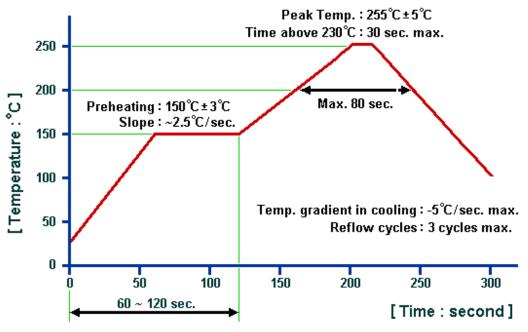


Outer Packing

Туре	Quantity	Dimension	Description	Weight
Carton Box I	10000	190×190×95	anti-static plastic bag & carton box 1 reel / bag	0.85
Carton Box II	20000	190×190×190	5 bags / box (10000 pcs) 10 bags / box (20000 pcs)	1.70
Unit: mm				



Recommended Soldering Profile



© NEDI 2011. All Rights Reserved.

- 1. The specifications of this device are subject to change or obsolescence without notice.
- Typically, equipment utilizing this device requires emissions testing and government approval, which is the responsibility of the equipment manufacturer.
- 3. Our liability is only assumed for the Surface Acoustic Wave (SAW) component(s) per se, not for applications, processes and circuits implemented within components or assemblies.
- 4. For questions on technology, prices and delivery, please contact our sales offices or e-mail winnsky@winnsky.com