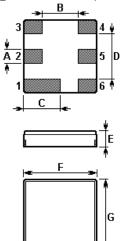


The NDF9038 is a low-loss, wide band SAW filter in a surface-mount ceramic DCC6C case for GSM Rx etc.

1. Package Dimension (DCC6C)



Pin	Configuration
2	Input
5	Output
1, 3, 4, 6	Ground

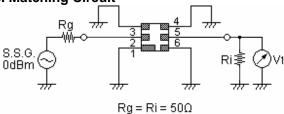
Sign	Data (unit: mm)	Sign	Data (unit: mm)		
Α	0.6	Е	1.1		
В	1.5	F	3.0		
С	1.5	G	3.0		
D	1.8				

2. Marking

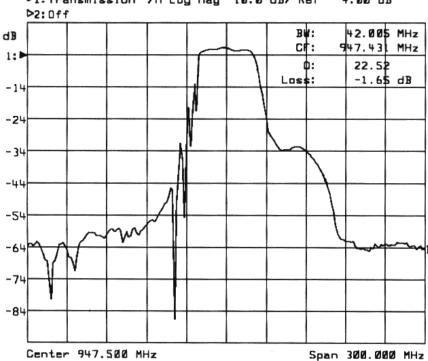


Laser Marking

3. Matching Circuit



4. Typical frequency response
▶1: Transmission /M Log Mag 10.0 dB/ Ref -4.00 dB





5. Performance

5-1.Maximum Ratings

Rating	Value	Unit	
Input Power Level	P_{IN}	10	dBm
DC Voltage	$V_{ m DC}$	12	V
Storage Temperature Range	$T_{ m stg}$	-40 to +85	$^{\circ}$
Operating Temperature Range	T _A	-10 to +65	${\mathbb C}$

5-2. Electronic Characteristics

Parameter		Minimum	Typical	Maximum	Unit
Center Frequency	$f_{\mathbb{C}}$		947.500		MHz
3dB Bandwidth	BW_3		±21		MHz
Usable Bandwidth	<i>BW</i> _{USE}		±15		MHz
Insertion Loss 932.50 MHz 962.50 MHz	IL		2.7	3.6	dB
Amplitude Variation (p-p) 932.50 MHz 962.50 MHz	Δα		1.0	1.8	dB
Absolute Attenuation DC 885.00 MHz 885.00 MHz 915.00 MHz 990.00 MHz 1050.0 MHz 1050.0 MHz 2000.0 MHz	α	45 18 20 48	54 25 28 58	 	dB
Input / Output Impedance			50		Ω

(i) CAUTION: Electrostatic Sensitive Device. Observe precautions for handling!

© All Rights Reserved.

- 1. The frequency $f_{\mathbb{C}}$ is defined as the midpoint between the 3dB frequencies.
- Unless noted otherwise, all measurements are made with the filter installed in the specified test fixture that is connected to a 50Ω test system with VSWR≤1.2:1. The test fixture L and C are adjusted for minimum insertion loss at the filter center frequency, f_C. Note that insertion loss, bandwidth, and passband shape are dependent on the impedance matching component values and quality.
- 3. Unless noted otherwise, specifications apply over the entire specified operating temperature range.
- 4. The specifications of this device are based on the test circuit shown above and subject to change or obsolescence without notice.
- 5. All equipment designs utilizing this product must be approved by the appropriate government agency prior to manufacture or sale.
- 6. Our liability is only assumed for the Surface Acoustic Wave (SAW) component(s) per se, not for applications, processes and circuits implemented within components or assemblies.
- 7. For questions on technology, prices and delivery, please contact our sales offices or e-mail winnsky@winnsky.com