


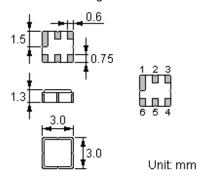
Features

- Low-loss RF Filter
- High Rejection
- Single Ended Operation at 50Ω without Matching
- Ceramic Package for Surface Mounted Technology (SMT)
- Lead-free Production and RoHS Compliance



Package Dimensions

Ceramic Package: DCC6C



Pin Configuration

2	Input
5	Output
1, 3, 4, 6	Case Ground
1, 3, 4, 6	To Be Grounded

Marking



Top View, Laser Marking

"ND": Manufacturer's mark "F": SAW filter

"8075": Part number "•": Terminal 1

"*": Lot number (The code shown below varies in a 4-year cycle)

Code	1	2	3	4	5	6	7	8	9	10	11	12
2009	Α	В	С	D	Е	F	G	Н	J	K	L	М
2010	N	Р	Q	R	S	Т	U	V	W	Х	Υ	Z
2011	а	b	С	d	е	f	g	h	i	j	k	m
2012	n	р	q	r	S	t	u	٧	W	Х	у	Z

Maximum Ratings

Rating	Value	Unit	
Operating Temperature Range	T_{A}	-40 ~ +85	°C
Storage Temperature Range	T_{stg}	-40~ +85	°C
RF Power (in <i>BW</i>)	P	20max.	dBm
ESD Voltage (HB)	V _{ESD}	150	V

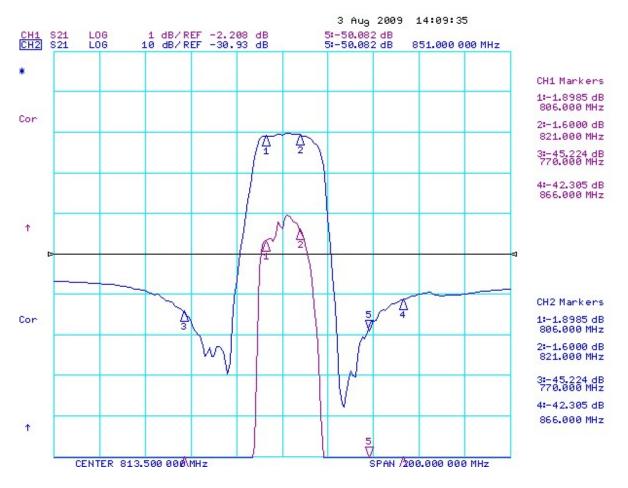


Electrical Characteristics (-40°C ~ +85°C)

ltem		Minimum	Typical	Maximum	Unit
Center Frequency	f _C	-	813.50	-	MHz
Maximum Insertion Loss in 806.0 MHz-821.0 MHz	IL	-	1.8	2.5	dB
Ripple 806.0 MHz–821.0 MHz			0.5	1.5	
Absolute Attenuation	α				
0.30 730.00 MHz		33	38	-	dB
730.00 770.00 MHz		33	40	-	dB
770.00780.00 MHz		40	52	-	dB
851.00866.00 MHz		38	44		dB
866.00 2000.0 0MHz		35	42		dB
Group delay ripple 806.0 MHz–821.0 MHz			20	50	ns
Input VSWR in 806.0 MHz–821.0 MHz		-		2.0:1	
Output VSWR in 806.0 MHz-821.0 MHz		-		2.0:1	
Source / Load Impedance			50	•	Ω

[®] RoHS Compliant

Typical Frequency Response



① Electrostatic Sensitive Device



Stability Characteristics

	Test item	Condition of test				
1	Mechanical shock	(a) Drops: 3 times on concrete floor (b) Height: 1.0 m				
2	Vibration resistance	(a) Frequency of vibration: 10~55Hz (c) Directions: X,Y and Z	(b) Amplitude: 1.5 mm (d) Duration: 2 hours			
3	Moisture resistance	(a) Condition: 40°C, 90~95% R.H. (c) Wait 4 hours before measurement	(b) Duration: 96 hours			
4	Climatic sequence	· /	for 24 hours, 90~95% R.H. for 24 hours, 90~95% R.H.			
5	High temperature exposure	(a) Temperature: 70°C (c) Wait 4 hours before measurement	(b) Duration: 250 hours			
6	Thermal impact	(a) +70°C for 30 minutes ⇒ -25°C for 30 mi (b) Wait 4 hours before measurement	inutes repeated 3 times			

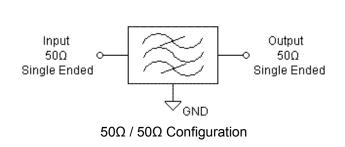
Requirements: The SAW filer shall remain within the electrical specifications after tests.

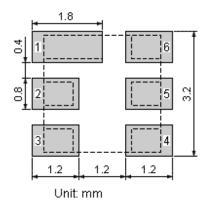
Remarks

- SAW devices should not be used in any type of fluid such as water, oil, organic solvent, etc.
- Be certain not to apply voltage exceeding the rated voltage of components.
- Do not operate outside the recommended operating temperature range of components.
- Sudden change of temperature shall be avoided, deterioration of the characteristics can occur.
- Be careful of soldering temperature and duration of components when soldering.
- Do not place soldering iron on the body of components.
- Be careful not to subject the terminals or leads of components to excessive force.
- SAW devices are electrostatic sensitive. Please avoid static voltage during operation and storage.
- Ultrasonic cleaning shall be avoided. Ultrasonic vibration may cause destruction of components.

Test Circuit

Recommended Land Pattern

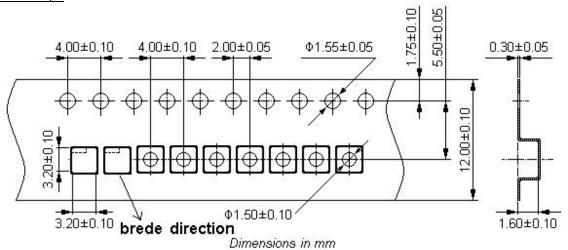




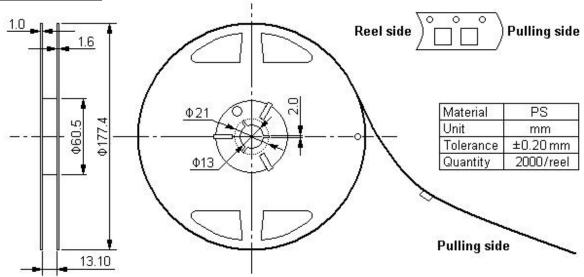


Packing Information

Carrier Tape



Reel Dimensions



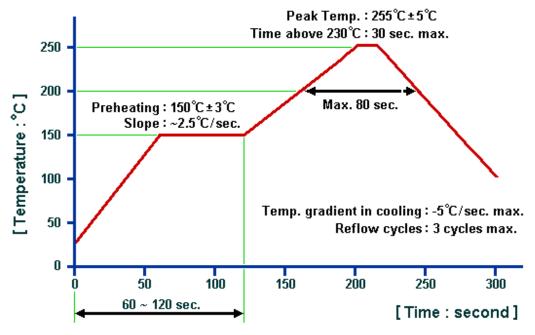
Outer Packing

Туре	Quantity	Dimension	Description	Weight
Carton Box I	10000	190×190×95	anti-static plastic bag & carton box 1 reel / bag	0.85
Carton Box II	20000	190×190×190	5 bags / box (10000 pcs) 10 bags / box (20000 pcs)	1.70

Unit: mm Unit: kg



Recommended Soldering Profile



© NEDI 2009. All Rights Reserved.

- 1. The specifications of this device are subject to change or obsolescence without notice.
- 2. Typically, equipment utilizing this device requires emissions testing and government approval, which is the responsibility of the equipment manufacturer.
- 3. Our liability is only assumed for the Surface Acoustic Wave (SAW) component(s) per se, not for applications, processes and circuits implemented within components or assemblies.
- 4. For questions on technology, prices and delivery, please contact our sales offices or e-mail winnsky@winnsky.com