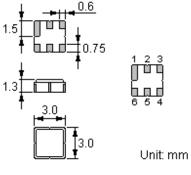


SAW Filter

The NDF9131 is a low-loss, compact, and economical surface-acoustic-wave (SAW) RF filter in a surface-mount ceramic **DCC6C** case for mobile telephone PCN system.

1. Package Dimensions (DCC6C)



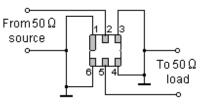
Pin	Configuration		
2	Input		
5	Output		
1, 3, 4, 6	Case Ground		

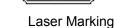
2. Marking





3. Test Circuit





4. Typical Frequency Response



WINNSKY INTERNATIONAL (H.K.) LIMITED



SAW Filter

5. Performance

5-1. Maximum Ratings

Rating	Value	Unit	
Input Power Level	Р	5	dBm
DC Voltage	V _{DC}	0	V
Operable Temperature Range	T _A	-10 to +65	°C
Storage Temperature Range	$T_{\rm stg}$	-40 to +85	°C

5-2. Electronic Characteristics

Characteristic		Minimum	Typical	Maximum	Unit
Center Frequency	f _C		1742.50		MHz
Insertion Loss 1710 1775 MHz	IL		3.0	3.5	dB
Absolute Attenuation 10 1600 MHz 1600 1660 MHz 1660 1690 MHz 1795 1800 MHz 1800 2500 MHz	α	20 25 15 15 20	25 32 22 25	 	dB dB dB dB dB
Amplitude Ripple (p-p) 1710 1775 MHz	Δα		1.0	1.5	dB
Input / Output Impedance			50	•	Ω

(i)CAUTION: Electrostatic Sensitive Device. Observe precautions for handling!

© NEDI 2008. All Rights Reserved.

- 1. The frequency f_C is defined as the midpoint between the 3dB frequencies.
- Unless noted otherwise, all measurements are made with the filter installed in the specified test fixture that is connected to a 50Ω test system with VSWR≤2.0:1. The test fixture L and C are adjusted for minimum insertion loss at the filter center frequency, f_C. Note that insertion loss, bandwidth, and passband shape are dependent on the impedance matching component values and quality.
- 3. Unless noted otherwise, specifications apply over the entire specified operating temperature range.
- 4. The specifications of this device are based on the test circuit shown above and subject to change or obsolescence without notice.
- 5. All equipment designs utilizing this product must be approved by the appropriate government agency prior to manufacture or sale.
- 6. Our liability is only assumed for the Surface Acoustic Wave (SAW) component(s) per se, not for applications, processes and circuits implemented within components or assemblies.
- 7. For questions on technology, prices and delivery, please contact our sales offices or e-mail <u>winnsky@winnsky.com</u>

WINNSKY INTERNATIONAL (H.K.) LIMITED