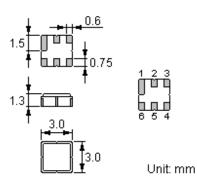



#### Features

- Low-loss RF filter
- Low amplitude ripple
- No matching network required for operation at 50Ω
- Ceramic package for Surface Mounted Technology (SMT)
- Lead-free production and **RoHS** compliant

## **Package Dimensions**

Ceramic Package: DCC6C





## **Pin Configuration**

2	Input
5	Output
1, 3, 4, 6	Ground

## Marking



# NDF9133

## **Maximum Ratings**

Rating		Value	Unit
Input Power Level	Р	10	dBm
DC Voltage	V <sub>DC</sub>	5	V
Operating Temperature Range	TA	-40 ~ +85	°C
Storage Temperature Range	$T_{\rm stg}$	-40 ~ +85	°C



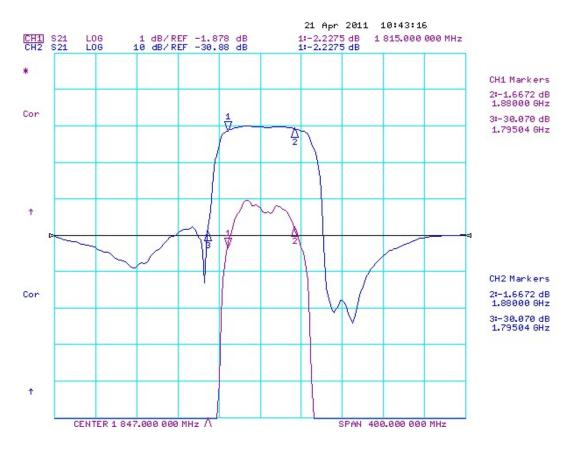
#### **Electrical Characteristics**

Item		Minimum	Typical	Maximum	Unit
Center Frequency	f <sub>C</sub>		1847		MHz
Insertion Loss IL					
1815.00 1880.00 MHz	1815.00 1880.00 MHz			3.5	dB
Absolute Attenuation					
DC 1500.00 MHz		20	25		dB
1500.00 1795.00 MHz		26 <b>*</b>	30		dB
1920.00 2100.00 MHz		20	30		dB
2100.00 3000.00 MHz		20	28		dB
Amplitude Ripple (p-p) 1850.00 1900.00 MHz Δα			1.5	2.5	dB
Input VSWR					
1815.00 1880.00 MHz			1.7: 1	2.0: 1	
Output VSWR					
1815.00 1880.00 MHz			1.7: 1	2.0: 1	
Input / Output Impedance (Nominal)			50		Ω
RoHS Compliant * : +25℃ ① Electrostatic Sensitive Devi			Device		

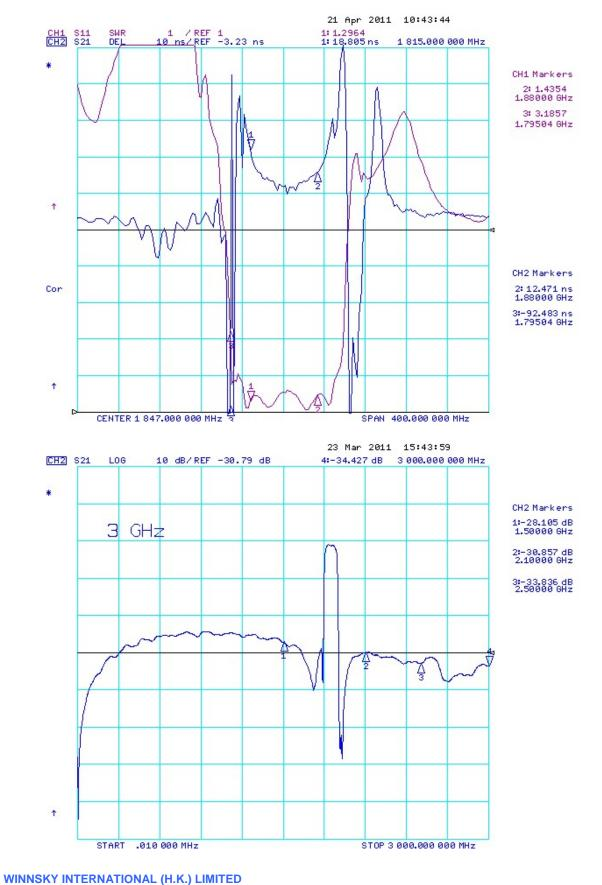
## \*:+25℃

## Electrostatic Sensitive Device

## **Typical Frequency Response**



SAW Filter



www.winnsky.com

- 4 -



#### **Stability Characteristics**

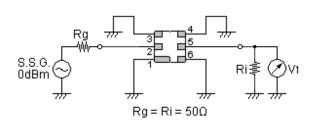
	Test item	Condition of test		
1	Mechanical shock	(a) Drops: 3 times on concrete floor (b) Height: 1.0 m		
2	Vibration resistance	(a) Frequency of vibration: 10~55Hz (c) Directions: X,Y and Z	(b) Amplitude: 1.5 mm (d) Duration: 2 hours	
3	Moisture resistance	(a) Condition: 40°C, 90~95% R.H. (c) Wait 4 hours before measurement	(b) Duration: 96 hours	
4	Climatic sequence		for 24 hours, 90~95% R.H. for 24 hours, 90~95% R.H.	
5	High temperature exposure	(a) Temperature: 70°C (c) Wait 4 hours before measurement	(b) Duration: 250 hours	
6	Thermal impact	(a) +70°C for 30 minutes $\Rightarrow$ -25°C for 30 m (b) Wait 4 hours before measurement	inutes repeated 3 times	

Requirements: The SAW filer shall remain within the electrical specifications after tests.

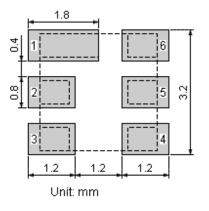
#### Remarks

- SAW devices should not be used in any type of fluid such as water, oil, organic solvent, etc.
- Be certain not to apply voltage exceeding the rated voltage of components.
- Do not operate outside the recommended operating temperature range of components.
- Sudden change of temperature shall be avoided, deterioration of the characteristics can occur.
- Be careful of soldering temperature and duration of components when soldering.
- Do not place soldering iron on the body of components.
- Be careful not to subject the terminals or leads of components to excessive force.
- SAW devices are electrostatic sensitive. Please avoid static voltage during operation and storage.
- Ultrasonic cleaning shall be avoided. Ultrasonic vibration may cause destruction of components.

## **Test Circuit**



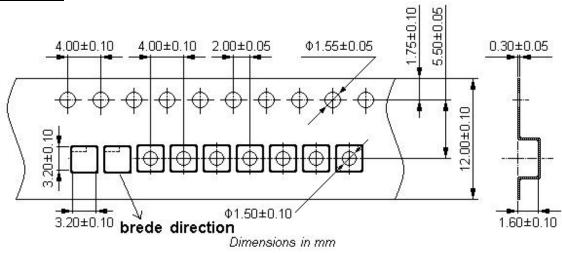
#### **Recommended Land Pattern**



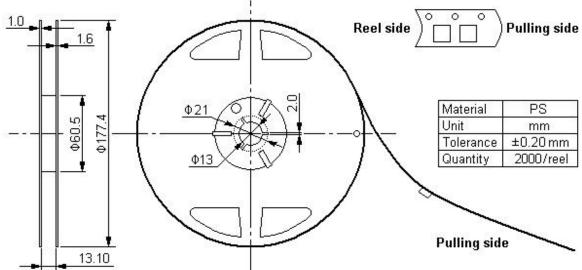


## **Packing Information**

Carrier Tape





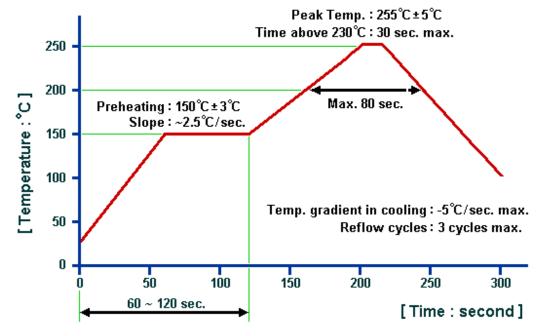


## Outer Packing

Туре	Quantity	Dimension	Description	Weight
Carton Box I	10000	190×190×95	anti-static plastic bag & carton box 1 reel / bag	0.85
Carton Box II	20000	190×190×190	5 bags / box (10000 pcs) 10 bags / box (20000 pcs)	1.80
		Unit: mm		Unit: kg



#### **Recommended Soldering Profile**



#### © NEDI 2011. All Rights Reserved.

- 1. The specifications of this device are subject to change or obsolescence without notice.
- 2. Typically, equipment utilizing this device requires emissions testing and government approval, which is the responsibility of the equipment manufacturer.
- Our liability is only assumed for the Surface Acoustic Wave (SAW) component(s) per se, not for applications, processes and circuits implemented within components or assemblies.
- 4. For questions on technology, prices and delivery, please contact our sales offices or e-mail winnsky@winnsky.com

WINNSKY INTERNATIONAL (H.K.) LIMITED