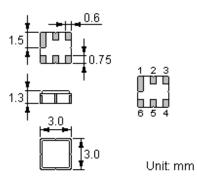



Features

- Low-loss RF filter for mobile systems
- Low amplitude ripple
- No matching network required for operation at 50Ω
- Ceramic package for Surface Mounted Technology (SMT)
- Lead-free production and **RoHS** compliant

Package Dimensions

Ceramic Package: DCC6C





Pin Configuration

2	Input
5	Output
1, 3, 4, 6	Ground

Marking

,					Тс	op View,	Laser N	/larking				
		"ND": Manufacturer's mark					-	" F ":	SAW fil	ter		
. 9283			"9283": Part number						" ":	Terminal 1		
1		"*": Lot number (The code shown below varies in a 4-year cycl								ycle)		
Code	1	2	3	4	5	6	7	8	9	10	11	12
2009	Α	В	С	D	Е	F	G	Н	J	K	L	М

	2009	~	Б	U	D	L .	1	9		5	IX.	L
-	2010	Ν	Р	Q	R	S	Т	U	V	W	Х	Y
	2011	а	b	С	d	е	f	g	h	i	j	k
	2012	n	р	q	r	S	t	u	v	w	х	у

Maximum Ratings

Rating		Value	Unit
Input Power Level	Р	10	dBm
DC Voltage	V _{DC}	6	V
Operating Temperature Range	TA	-40 ~ +85	°C
Storage Temperature Range	T _{stg}	-40 ~ +85	°C

Z m z



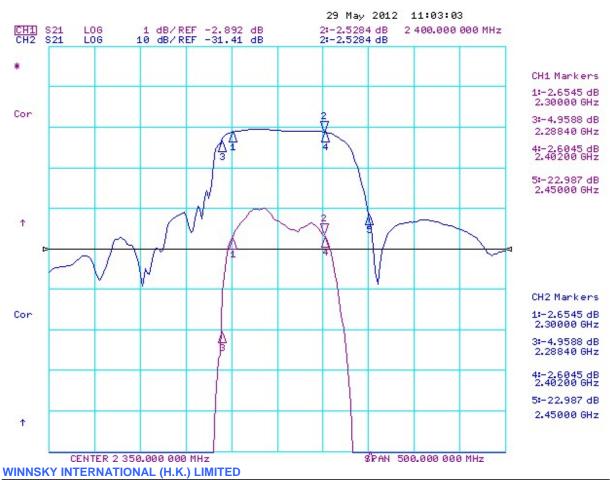
- 3 -

Electrical Characteristics

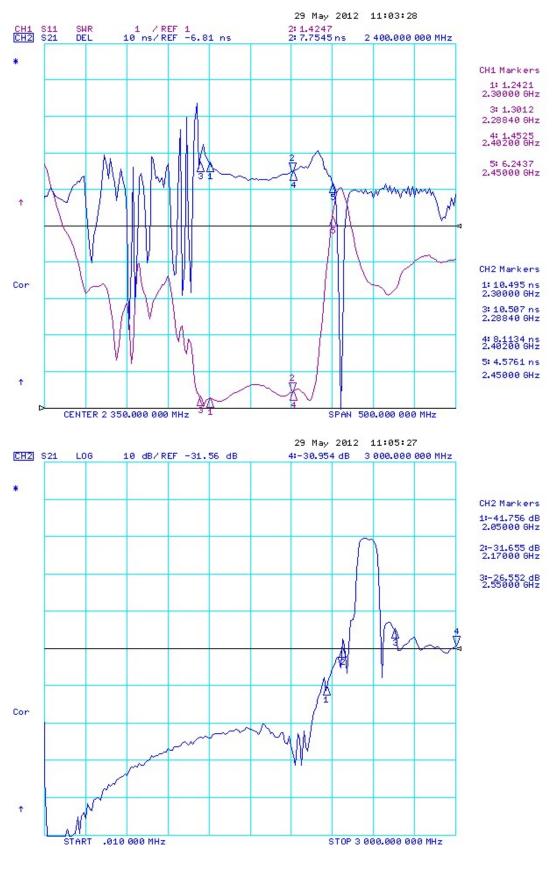
Item		Minimum	Typical	Maximum	Unit
Center Frequency	f _C		2350		MHz
Insertion Loss	IL				
2300.00 2400.00MHz			.2.5	3.5	dB
Absolute Attenuation	α				
0.300 2034.8 0MHz		30	40		dB
2034.802170.00 MHz		25	30		dB
2170.002288.40 MHz		1.0	3.0		dB
2402.722470.00 MHz		0.2	0.8		dB
2470.002550.00 MHz		22	23		dB
2600.003000.00 MHz		25	28		dB
Amplitude Ripple (p-p) 2300.00 2400.00MHz	Δα		0.7	1.5	dB
Intput VSWR 2300.00 2400.00MHz			1.5: 1	2.0: 1	
Output VSWR 2300.00 2400.00MHz			1.5: 1	2.0: 1	
Input / Output Impedance (Nominal)			50	·	Ω

RoHS Compliant Typical Frequency Response

① Electrostatic Sensitive Device



SAW Filter



WINNSKY INTERNATIONAL (H.K.) LIMITED

www.winnsky.com

- 4 -



Stability Characteristics

	Test item	Condition of test
1	Mechanical shock	(a) Drops: 3 times on concrete floor (b) Height: 1.0 m
2	Vibration resistance	(a) Frequency of vibration: 10~55Hz(b) Amplitude: 1.5 mm(c) Directions: X,Y and Z(d) Duration: 2 hours
3	Moisture resistance	(a) Condition: $40^{\circ}C \pm 2^{\circ}C$, $93^{+2}_{-3}^{+2}$ % RH. (b) Duration: 96 hours (c) Wait 4 hours before measurement
4	Climatic sequence	(a) $+70^{\circ}$ C for 16 hours(b) $+55^{\circ}$ C for 24 hours, 90~95% R.H.(c) -25° C for 2 hours(d) $+40^{\circ}$ C for 24 hours, 90~95% R.H.(e) Wait 4 hours before measurement
5	High temperature exposure	(a) Temperature: 85°C (b) Duration: 250 hours (c) Wait 4 hours before measurement
6	Temperature cycling	(a) +85°C for 30 minutes \Rightarrow -40°C for 30 minutes repeated 120 times (b) Wait 4 hours before measurement

Requirements: The SAW filer shall remain within the electrical specifications after tests.

Remarks

- SAW devices should not be used in any type of fluid such as water, oil, organic solvent, etc.
- Be certain not to apply voltage exceeding the rated voltage of components.
- Do not operate outside the recommended operating temperature range of components.
- Sudden change of temperature shall be avoided, deterioration of the characteristics can occur.
- Be careful of soldering temperature and duration of components when soldering.
- Do not place soldering iron on the body of components.
- Be careful not to subject the terminals or leads of components to excessive force.
- SAW devices are electrostatic sensitive. Please avoid static voltage during operation and storage.
- Ultrasonic cleaning shall be avoided. Ultrasonic vibration may cause destruction of components.

Test Circuit

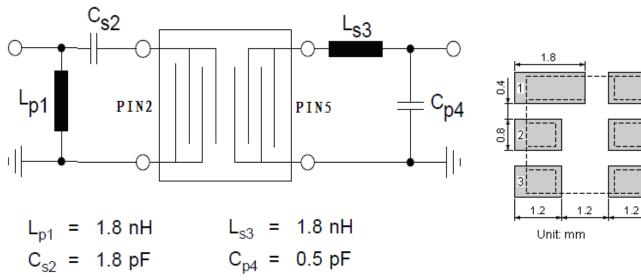
Recommended Land Pattern



6

4

3.2 5

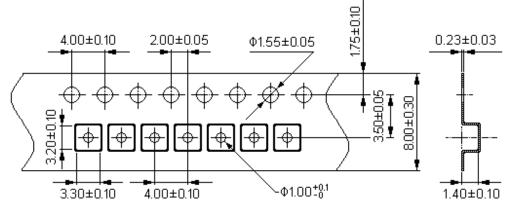


Unit: mm

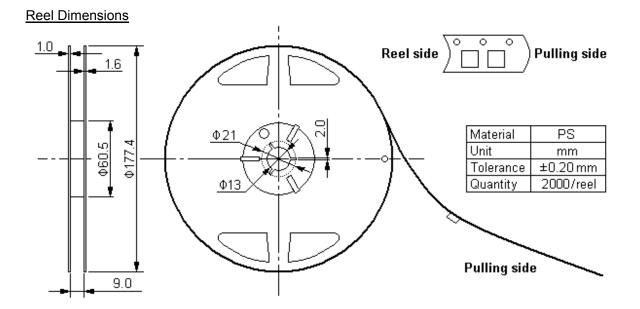


Packing Information

Carrier Tape



Dimensions in mm

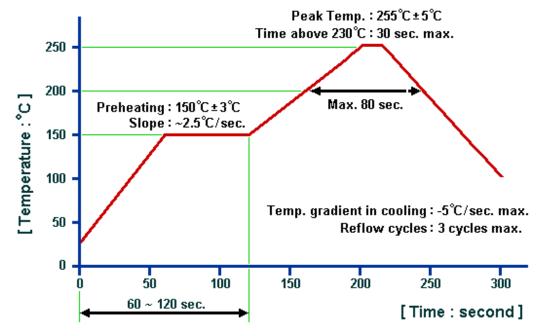


Outer Packing

Туре	Quantity	Dimension	Description	Weight
Carton Box I	10000	190×190×95	anti-static plastic bag & carton box 1 reel / bag	0.85
Carton Box II	20000	190×190×190	5 bags / box (10000 pcs) 10 bags / box (20000 pcs)	1.80
		Unit: mm		Unit: kg



Recommended Soldering Profile



© NEDI 2012. All Rights Reserved.

- 1. The specifications of this device are subject to change or obsolescence without notice.
- 2. Typically, equipment utilizing this device requires emissions testing and government approval, which is the responsibility of the equipment manufacturer.
- 3. Our liability is only assumed for the Surface Acoustic Wave (SAW) component(s) per se, not for applications, processes and circuits implemented within components or assemblies.
- 4. For questions on technology, prices and delivery, please contact our sales offices or e-mail winnsky@winnsky.com

WINNSKY INTERNATIONAL (H.K.) LIMITED