


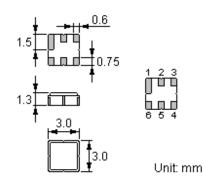
Features

- Low-loss RF filter for mobile systems
- Low amplitude ripple
- No matching network required for operation at 50Ω
- Ceramic package for Surface Mounted
 Technology (SMT)
- Lead-free production and RoHS compliant



Package Dimensions

Ceramic Package: DCC6C



Pin Configuration

2	Input
5	Output
1, 3, 4, 6	Ground

Marking



Top View, Laser Marking

"ND": Manufacturer's mark "F": SAW filter "5020": Part number Terminal 1

"*": Lot number (The code shown below varies in a 4-year cycle)

Code	1	2	3	4	5	6	7	8	9	10	11	12
2009	Α	В	С	D	Е	F	G	Н	J	K	L	М
2010	N	Р	Q	R	S	Т	U	V	W	Х	Υ	Z
2011	а	b	С	d	е	f	g	h	i	j	k	m
2012	n	р	q	r	S	t	u	٧	W	Х	у	Z

Maximum Ratings

Rating	Value	Unit	
Input Power Level	P	10	dBm
DC Voltage	$V_{ m DC}$	12	V
Operating Temperature Range	T_{A}	-40 ~ +85	°C
Storage Temperature Range	$T_{ m stg}$	-40 ~ +85	°C



Electrical Characteristics

Item		Minimum	Typical	Maximum	Unit
Center Frequency	f _C		737		MHz
Insertion Loss 728.00 746.00 MHz	IL		1.9	3.0	dB
Group Delay Ripple 728.00 746.00 MHz				70	ns
Absolute Attenuation	α				
0.3 620.00 MHz		25	37		dB
620.00 641.00 MHz		20	37		dB
698.00 716.00 MHz		20	37		dB
776.00 1350.00 MHz		20	38		dB
1396.00 1432.00 MHz		20	48		dB
1440.001500.00 MHz		20	48		dB
1500.002690.00 MHz		30	45		dB
Amplitude Ripple (p-p) 728.00 746.00 MHz	Δα		0.7	1.5	dB
Input/ Output VSWR 728.00 746.00 MHz			1.8	2.2	
Input / Output Impedance (Nominal)			50	•	Ω

® RoHS Compliant

Electrostatic Sensitive Device

Typical Frequency Response





Stability Characteristics

	Test item	Condition of test				
1	Mechanical shock	(a) Drops: 3 times on concrete floor (b) Height: 1.0 m				
2	Vibration resistance	(a) Frequency of vibration: 10~55Hz (c) Directions: X,Y and Z	(b) Amplitude: 1.5 mm (d) Duration: 2 hours			
3	Moisture resistance	(a) Condition: 40°C, 90~95% R.H. (c) Wait 4 hours before measurement	(b) Duration: 96 hours			
4	Climatic sequence	1, ,	for 24 hours, 90~95% R.H. for 24 hours, 90~95% R.H.			
5	High temperature exposure	(a) Temperature: 70°C (c) Wait 4 hours before measurement	(b) Duration: 250 hours			
6	Thermal impact	(a) +70°C for 30 minutes ⇒ -25°C for 30 m (b) Wait 4 hours before measurement	inutes repeated 3 times			

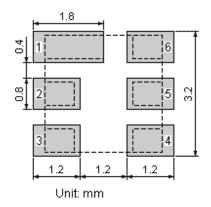
Requirements: The SAW filer shall remain within the electrical specifications after tests.

Remarks

- SAW devices should not be used in any type of fluid such as water, oil, organic solvent, etc.
- Be certain not to apply voltage exceeding the rated voltage of components.
- Do not operate outside the recommended operating temperature range of components.
- Sudden change of temperature shall be avoided, deterioration of the characteristics can occur.
- Be careful of soldering temperature and duration of components when soldering.
- Do not place soldering iron on the body of components.
- Be careful not to subject the terminals or leads of components to excessive force.
- SAW devices are electrostatic sensitive. Please avoid static voltage during operation and storage.
- Ultrasonic cleaning shall be avoided. Ultrasonic vibration may cause destruction of components.

Test Circuit

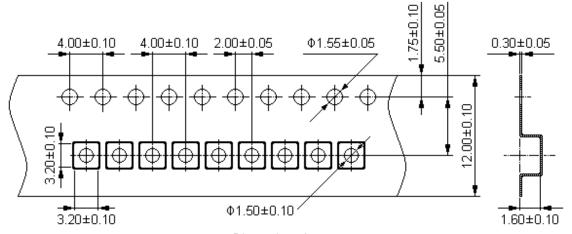
Recommended Land Pattern





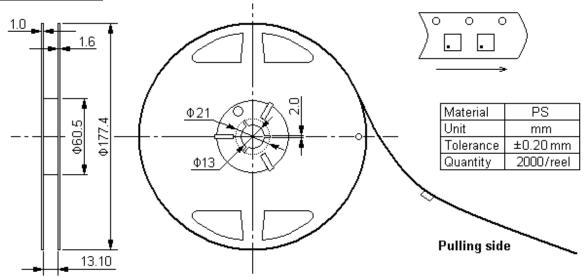
Packing Information

Carrier Tape



Dimensions in mm

Reel Dimensions



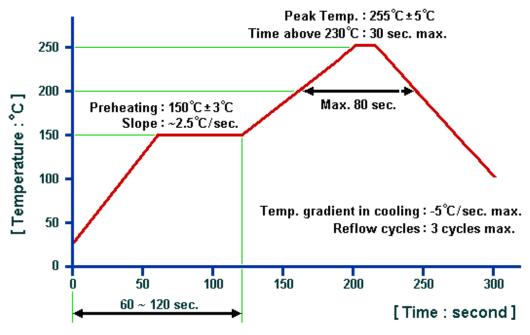
Outer Packing

Туре	Quantity	Dimension	Description	Weight
Carton Box I	10000	190×190×95	anti-static plastic bag & carton box 1 reel / bag	0.85
Carton Box II	20000	190×190×190	5 bags / box (10000 pcs) 10 bags / box (20000 pcs)	1.80

Unit: mm Unit: kg



Recommended Soldering Profile



© NEDI 2009. All Rights Reserved.

- 1. The specifications of this device are subject to change or obsolescence without notice.
- Typically, equipment utilizing this device requires emissions testing and government approval, which is the responsibility of the equipment manufacturer.
- 3. Our liability is only assumed for the Surface Acoustic Wave (SAW) component(s) per se, not for applications, processes and circuits implemented within components or assemblies.
- 4. For questions on technology, prices and delivery, please contact our sales offices or e-mail winnsky@winnsky.com