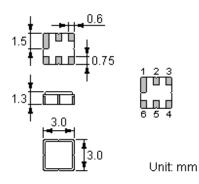


Features

- Low-loss RF filter for mobile systems
- Low amplitude ripple
- No matching network required for operation at 50Ω
- Ceramic package for Surface Mounted Technology (SMT)
- Lead-free production and RoHS compliant

Package Dimensions

Ceramic Package: DCC6C



Pin Configuration

2	Input
5	Output
1, 3, 4, 6	Ground

Marking				
	ĺ			
NDF*	I			

062

Manufacturer's mark

Top View, Laser Marking

5062":	Part numb

"ND":

"*":

"**F**": SAW filter "•": er Terminal 1

Lot number (The code shown below varies in a 4-year cycle)

Code	1	2	3	4	5	6	7	8	9	10	11	12
2010	Ν	Р	Q	R	S	Т	U	V	W	Х	Y	Z
2011	а	b	С	d	е	f	g	h	i	j	k	m
2012	n	р	q	r	S	t	u	v	w	х	у	Z
2013	А	В	С	D	Е	F	G	Н	J	K	L	М

Maximum Ratings

Rating	Value	Unit	
Input Power Level	Р	10	dBm
DC Voltage	V _{DC}	6	V
Operating Temperature Range	T _A	-40 ~ +85	°C
Storage Temperature Range	$T_{\rm stg}$	-40 ~ +85	°C

WINNSKY INTERNATIONAL (H.K.) LIMITED



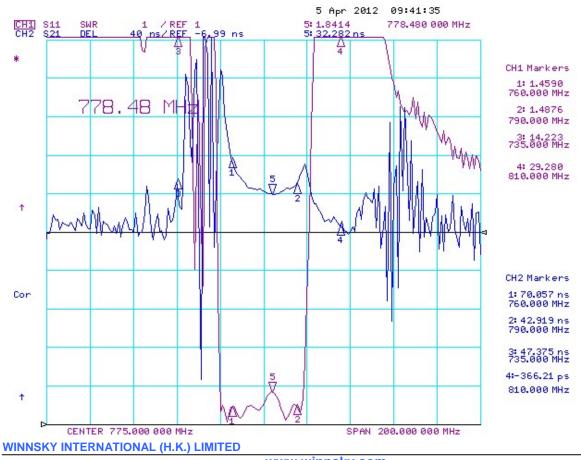
Electrical Characteristics

Item		Minimum	Typical	Maximum	Unit
Center Frequency	f _C		775		MHz
Insertion Loss	IL				
760.00 790.00 MHz			1.8	3.0	dB
Group Delay Ripple 760.00 790.00 MHz			40	100	ns
Absolute Attenuation	α				
DC 700.00 MHz		50	55		dB
700.00 735.00 MHz		45	50		dB
810.00 900.00 MHz		20	30		dB
900.00 1500.00 MHz		40	45		dB
1500.00 2000.00 MHz		40	45		dB
2000.00 3000.00 MHz		20	28		dB
Amplitude Ripple (p-p) 760.00 790.00 MHz	Δα		0.8	2.0	dB
Intput VSWR 760.00 790.00 MHz			1.8: 1	2.0: 1	
Output VSWR 760.00 790.00 MHz			1.8: 1	2.0: 1	
Input / Output Impedance (Nominal)			50		Ω

🕲 RoHS Compliant

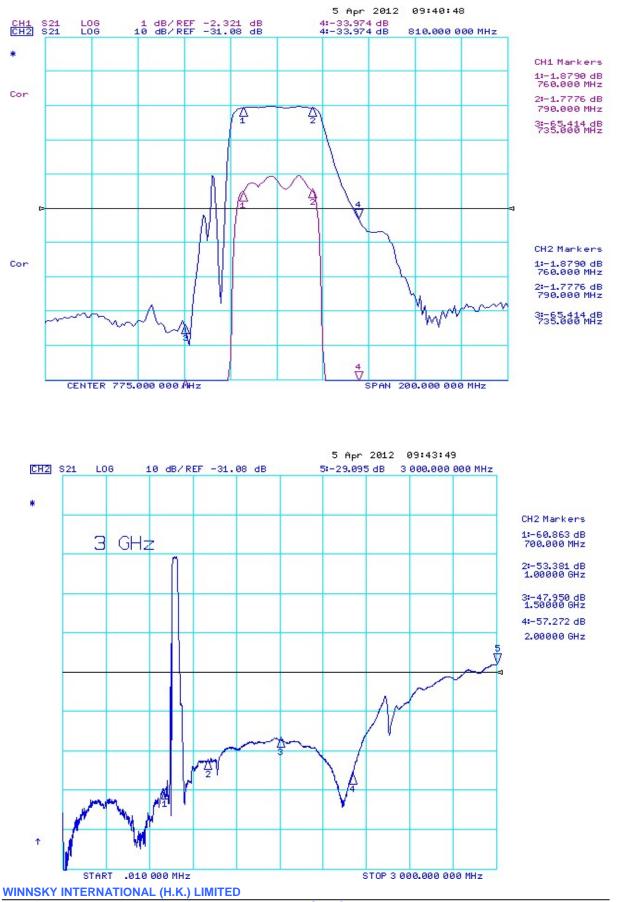
① Electrostatic Sensitive Device

Typical Frequency Response





SAW Filter



www.winnsky.com

- 4 -



Stability Characteristics

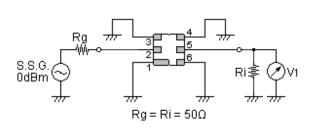
	Test item	Condition of te	est			
1	Mechanical shock	a) Drops: 3 times on concrete floor b) Height: 1.0 m				
2	Vibration resistance	(a) Frequency of vibration: 10~55Hz (c) Directions: X,Y and Z	(b) Amplitude: 1.5 mm (d) Duration: 2 hours			
3	Moisture resistance	(a) Condition: 40°C, 90~95% R.H. (c) Wait 4 hours before measurement	(b) Duration: 96 hours			
4	Climatic sequence		for 24 hours, 90~95% R.H. for 24 hours, 90~95% R.H.			
5	High temperature exposure	(a) Temperature: 70°C (c) Wait 4 hours before measurement	(b) Duration: 250 hours			
6	Thermal impact	(a) +70°C for 30 minutes \Rightarrow -25°C for 30 m (b) Wait 4 hours before measurement	inutes repeated 3 times			

Requirements: The SAW filer shall remain within the electrical specifications after tests.

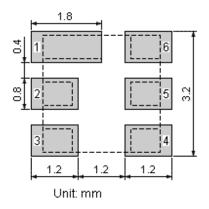
Remarks

- SAW devices should not be used in any type of fluid such as water, oil, organic solvent, etc.
- Be certain not to apply voltage exceeding the rated voltage of components.
- Do not operate outside the recommended operating temperature range of components.
- Sudden change of temperature shall be avoided, deterioration of the characteristics can occur.
- Be careful of soldering temperature and duration of components when soldering.
- Do not place soldering iron on the body of components.
- Be careful not to subject the terminals or leads of components to excessive force.
- SAW devices are electrostatic sensitive. Please avoid static voltage during operation and storage.
- Ultrasonic cleaning shall be avoided. Ultrasonic vibration may cause destruction of components.

Test Circuit

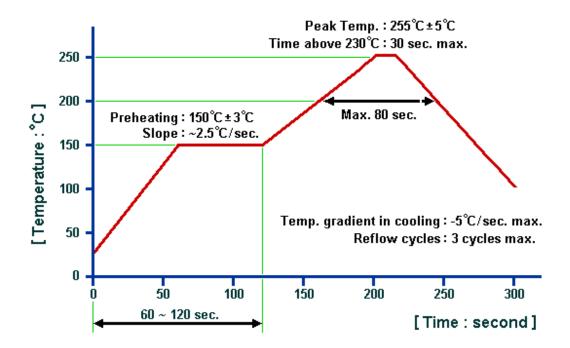


Recommended Land Pattern





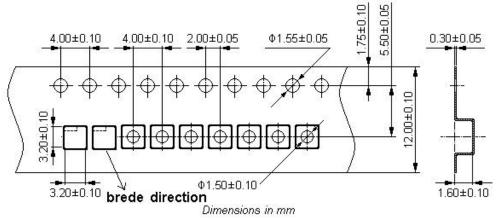
Recommended Soldering Profile



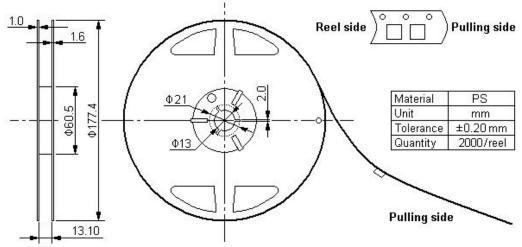


Packing Information

Carrier Tape



Reel Dimensions



Outer Packing

Туре	Quantity	Dimension	Description	Weight
Carton Box I	10000	190×190×95	anti-static plastic bag & carton box 1 reel / bag	0.85
Carton Box II	20000	190×190×190	5 bags / box (10000 pcs) 10 bags / box (20000 pcs)	1.80
		Unit: mm		Unit: kg

© NEDI 2012. All Rights Reserved.

- 1. The specifications of this device are subject to change or obsolescence without notice.
- 2. Typically, equipment utilizing this device requires emissions testing and government approval, which is the responsibility of the equipment manufacturer.
- 3. Our liability is only assumed for the Surface Acoustic Wave (SAW) component(s) per se, not for applications, processes and circuits implemented within components or assemblies.
- 4. For questions on technology, prices and delivery, please contact our sales offices or e-mail winnsky@winnsky.com

WINNSKY INTERNATIONAL (H.K.) LIMITED