


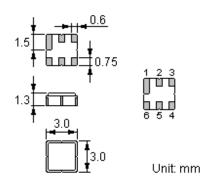
#### **Features**

- Low-loss RF filter for mobile systems
- Low amplitude ripple
- No matching network required for operation at  $50\Omega$
- Ceramic package for Surface Mounted
   Technology (SMT)
- Lead-free production and RoHS compliant



## **Package Dimensions**

Ceramic Package: DCC6C



## **Pin Configuration**

2	Input	
5	Output	
1, 3, 4, 6	Ground	

## Marking



Top View, Laser Marking

"ND": Manufacturer's mark "F": SAW filter

"5029": Part number

## **NDF5029**



## **Maximum Ratings**

Rating		Value	Unit
Input Power Level	P	20	dBm
DC Voltage	$V_{ m DC}$	12	V
Operating Temperature Range	T <sub>A</sub>	-40 ~ +85	°C
Storage Temperature Range	T <sub>stg</sub>	-40 ~ +85	°C

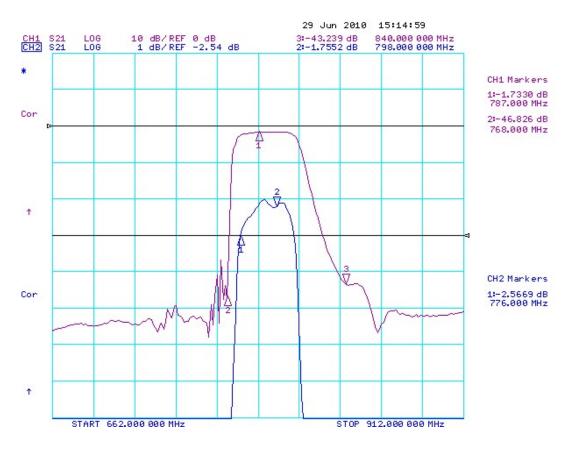
## **Electrical Characteristics**

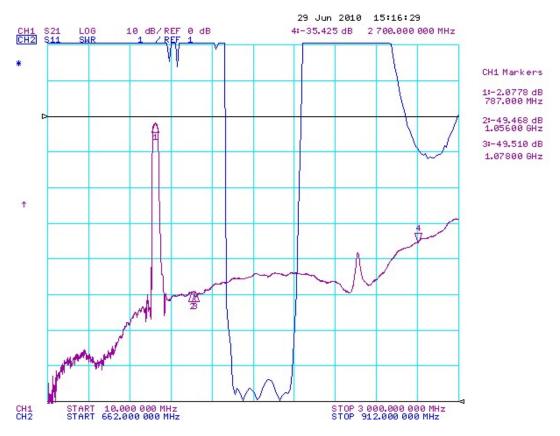
Parameter		Unit	Minimum	Typical	Maximum
Insertion Loss (776~798MHz)		dB		2.0	3.0
Amplitude Variation(776~798MHz)		dB		0.8	1.5
Group delay Variation(776~798MHz)		ns		30	50
	10~746MHz	dB	50	60	
Absolute	746~768MHz	dB	25	35	
Attenuation	1056~1078MHz	dB	35	45	
	1000~2700MHz	dB	25	30	
Input/Output Return Loss(776~798MHz)		dB	10	14	
RF Power		dBm			+20
Input/Output Impedance		ohm		50	

NoHS Compliant

① Electrostatic Sensitive Device









#### **Stability Characteristics**

	Test item	Condition of test		
1	Mechanical shock	(a) Drops: 3 times on concrete floor (b) Height: 1.0 m		
2	Vibration resistance	(a) Frequency of vibration: 10~55Hz (c) Directions: X,Y and Z	(b) Amplitude: 1.5 mm (d) Duration: 2 hours	
3	Moisture resistance	(a) Condition: 40°C, 90~95% R.H. (c) Wait 4 hours before measurement	(b) Duration: 96 hours	
4	Climatic sequence	1, ,	for 24 hours, 90~95% R.H. for 24 hours, 90~95% R.H.	
5	High temperature exposure	(a) Temperature: 70°C (c) Wait 4 hours before measurement	(b) Duration: 250 hours	
6	Thermal impact	(a) +70°C for 30 minutes ⇒ -25°C for 30 minu	inutes repeated 3 times	

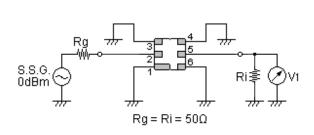
**Requirements:** The SAW filer shall remain within the electrical specifications after tests.

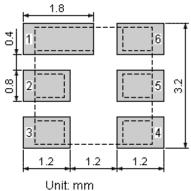
#### Remarks

- SAW devices should not be used in any type of fluid such as water, oil, organic solvent, etc.
- Be certain not to apply voltage exceeding the rated voltage of components.
- Do not operate outside the recommended operating temperature range of components.
- Sudden change of temperature shall be avoided, deterioration of the characteristics can occur.
- Be careful of soldering temperature and duration of components when soldering.
- Do not place soldering iron on the body of components.
- Be careful not to subject the terminals or leads of components to excessive force.
- SAW devices are electrostatic sensitive. Please avoid static voltage during operation and storage.
- Ultrasonic cleaning shall be avoided. Ultrasonic vibration may cause destruction of components.

## **Test Circuit**

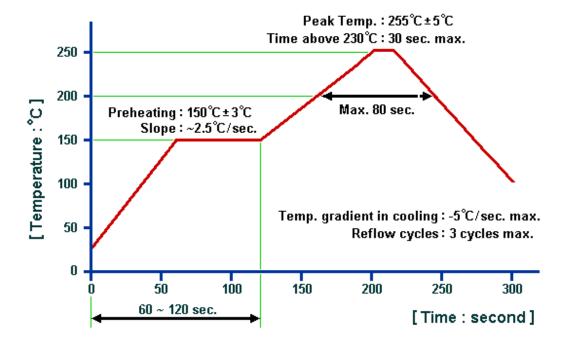
# Recommended Land Pattern







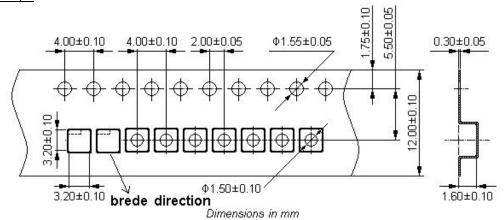
## **Recommended Soldering Profile**



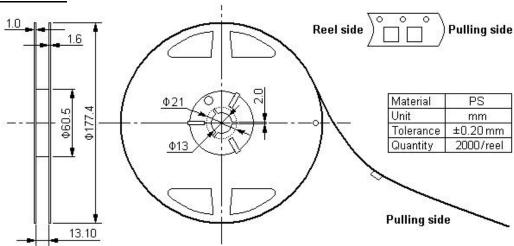


#### **Packing Information**

#### **Carrier Tape**



#### **Reel Dimensions**



#### **Outer Packing**

Туре	Quantity	Dimension	Description	Weight
Carton Box I	10000	190×190×95	anti-static plastic bag & carton box 1 reel / bag	0.85
Carton Box II	20000	190×190×190	5 bags / box (10000 pcs) 10 bags / box (20000 pcs)	1.80

Unit: mm Unit: kg

#### © NEDI 2010. All Rights Reserved.

- 1. The specifications of this device are subject to change or obsolescence without notice.
- 2. Typically, equipment utilizing this device requires emissions testing and government approval, which is the responsibility of the equipment manufacturer.
- 3. Our liability is only assumed for the Surface Acoustic Wave (SAW) component(s) per se, not for applications, processes and circuits implemented within components or assemblies.
- 4. For questions on technology, prices and delivery, please contact our sales offices or e-mail winnsky@winnsky.com