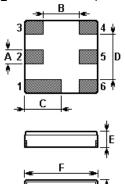


The **NDF9118** is a low-loss, compact, and economical surface-acoustic-wave (**SAW**) RF filter in a surface-mount ceramic **DCC6C** case for cordless telephone. It provides low insertion loss and high attenuation.

# 1. Package Dimension (DCC6C)



Pin	Configuration			
2	Input / Output			
5	Output / Input			
1, 3, 4, 6	Case Ground			

Sign	Data (unit: mm)	Sign	Data (unit: mm)		
Α	0.6	Е	1.1		
В	1.5	F	3.0		
С	1.5	G	3.0		
D	1.8				

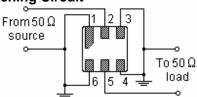
# 2. Marking

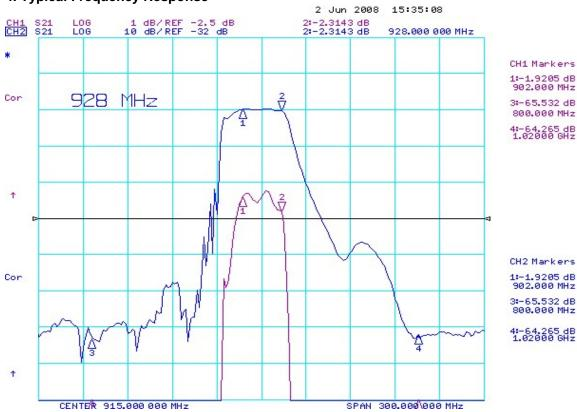
# **NDF9118**

Laser Marking

### 4. Typical Frequency Response









#### 5. Performance

#### 5-1. Maximum Ratings

Rating	Value	Unit	
Input Power Level	P	20	dBm
DC Voltage	$V_{DC}$	12	V
Operable Temperature Range	$T_{A}$	-40 to +85	$^{\circ}$
Storage Temperature Range	$T_{ m stg}$	-40 to +85	$^{\circ}$

#### 5-2. Electronic Characteristics

Characteristic		Minimum	Typical	Maximum	Unit
Nominal Center Frequency	$f_{\mathbb{C}}$		915.000		MHz
Usable Pass Bandwidth	BW		26		MHz
Insertion Loss 902.00 928.00 MHz	IL		2.3	3.5	dB
Inband Ripple 902.00 928.00 MHz	Δα		0.8	1.2	dB
Absolute Attenuation  DC 800.00 MHz  800.00 865.00 MHz  975.00 1020.0 MHz  1020.0 2000.0 MHz	α	45 40 30 45	58 48 40 58	  	dB dB dB dB
Input / Output Impedance (Nominal)			50		Ω

(i) CAUTION: Electrostatic Sensitive Device. Observe precautions for handling!

#### © NEDI 2008. All Rights Reserved.

- 1. The frequency f<sub>C</sub> is defined as the midpoint between the 3dB frequencies.
- Unless noted otherwise, all measurements are made with the filter installed in the specified test fixture that is connected to a 50Ω test system with VSWR≤2.2:1. The test fixture L and C are adjusted for minimum insertion loss at the filter center frequency, f<sub>c</sub>. Note that insertion loss, bandwidth, and passband shape are dependent on the impedance matching component values and quality.
- 3. Unless noted otherwise, specifications apply over the entire specified operating temperature range.
- The specifications of this device are based on the test circuit shown above and subject to change or obsolescence without notice.
- 5. All equipment designs utilizing this product must be approved by the appropriate government agency prior to manufacture or sale.
- 6. Our liability is only assumed for the Surface Acoustic Wave (SAW) component(s) per se, not for applications, processes and circuits implemented within components or assemblies.
- 7. For questions on technology, prices and delivery please contact our sales offices or e-mail winnsky@winnsky.com